

Lebanon Clinical Trials Registry

Consonance

10/09/2025 16:08:30

Primary registry identifying number	Protocol number
LBCTR2020030186	MN39159
MOH registration number	
Study registered at the country of origin	Study registered at the country of origin: Specify
Yes	
Type of registration	Type of registration: Justify
Retrospective	Study started before establishment of LBCTR
Date of registration in national regulatory agency 16/07/2018	
Primary sponsor	Primary sponsor: Country of origin
F. HOFFMANN-LA ROCHE LTD	Switzerland
Date of registration in primary registry	Date of registration in national regulatory agency
01/03/2022	16/07/2018
Public title	Acronym
Consonance	CONSONANCE
Scientific title	Acronym
AN OPEN-LABEL, SINGLE-ARM 4-YEAR STUDY TO EVALUATE EFFECTIVENESS AND SAFETY OF OCRELIZUMAB TREATMENT IN PATIENTS WITH PROGRESSIVE MULTIPLE SCLEROSIS	CONSONANCE
Brief summary of the study: English	
The purpose of this study is to see if ocrelizumab (study drug) will halt the worsening of the signs and symptoms of the progressive form of MS. Ocrelizumab is a type of drug called a monoclonal antibody. Monoclonal antibodies act like the body's immune system and attach to certain cells in order to attack germs and other illnesses in the subject's body. Ocrelizumab attaches to certain types of white blood cells (B cells) that are thought to play a role in MS. About 600 people will take part in this study. As of November 2017, ocrelizumab has been approved for the treatment of MS in the United States of America, Albania, Australia, Israel, Kosovo, Kuwait, Panama, Paraguay, Russian Federation, Ukraine, United Arab Emirates, and Canada (only for relapsing form of MS), however it is an experimental drug in other countries as of today, which means the health authorities in those countries have not approved ocrelizumab for the treatment of MS.	
Brief summary of the study: Arabic	

 \sim

الغرض من هذه الدراسة هو معرفة ما إذا كان عقار أوكرليزوماب (عقار الدراسة) سيحول دون تدهور علامات وأعراض مرض التصلي المتعدد من النوع المترقي. ويُعد عقار أوكرليزوماب نوعًا من العقاقير يُسمى جسْمًا مضادًا أحادي النسيلة الأجسام المصادة أحادية النسيلة تقوم بالتصرف كجهاز مناعي وترتبط بخلايا معينة من أجل مهاجمة الجراثيم والأمراض الأخرى في جسم المريض. عقار أوكرليزوماب يرتبط التي يعتقد أن لها دورًا في مرض التصلُّب المتعدد (B cells) بأنواع معينة من خلايا الدَّم البيضاء. . مريض 600سيُشَارك في هذه الدر اسة حوالي

، تمت الموافقة على عقار أوكرليزوماب لعلاج مرض التصلُّب المتعدد في الولايات المتحدة الأمريكية، الاتحاد2018 يذاير 11 اعتارًا من الاوروبي ألبانيا، أستر اليا،كوبا و السلفادور وجمهورية الدومينيكان إسرائيل، كوسوفو، الكويت، نيوزيلاندا وجورجالي الجواي، قطر الاتحاد ،الروسي، السعوديه و سويسرا وأوكرانيا، الإمارات العربية المتحدة، وكندا (لعلاج مرض التصلُّب المتعدد من النوع الانتكاسي"الارتدادي" فقط) ولكنه لا يزال عقارًا تجريبيًّا في دول أخرى اعتبارًا من هذا اليوم، مما يعني أنَّ السلطات الصحية في هذه الدول لم تعتمد عقار أوكرليزوماب لعلاج مرض التصلب المتعدد

Health conditions/problem studied: Specify

Progressive Multiple Sclerosis

Interventions: Specify

The investigational medicinal product (IMP) for this study is Ocrelizumab IV (OCREVUS).

Key inclusion and exclusion criteria: Inclusion criteria

Inclusion Criteria

-Patients must meet the following criteria for study entry:

-Signed Informed Consent Form.

-Able to comply with the study protocol, in the Investigator's judgment.

MINISTRY OF PUBLIC HEALTH

-Age 18 65 years, inclusive at screening.

-Have a definite diagnosis of PMS (as per the revised McDonald 2010 criteria for PPMS* or Lublin et al. 2014 criteria for PMS*). EDSS ≤6.5 at screening.

-Have a length of disease duration since PMS disease symptom onset ≤10 years if baseline EDSS ≤5.0 and ≤15 years if baseline EDSS >5.0. -Have documented evidence of disability progression independent of relapse activity at any point over the 2 years prior to the screening visit. In case relapse(s) have occurred in the last 2 years, disability progression will have to be considered as independent of relapse activity as per treating physician's judgment.

REPUBLIC OF LEBANON Lebanon Clinical Trials Registry

-Fulfill at least one of the 21 criteria assessing the evidence of disability progression independent of relapse activity in the last 2 years using the pre-baseline disability progression rating system checklist (Appendix 3Appendix 3Appendix 3Appendix 3).

-Have experience of having used a smartphone and connecting a smartphone to Wi-Fi network providers.

-For women of childbearing potential: agreement to use an acceptable birth control method during the treatment period and for at least 6 months after the last dose of study drug.

A woman is considered to be of childbearing potential if she is postmenarcheal, has not reached a postmenopausal state (≥12 continuous months of amenorrhea with no identified cause other than menopause), and has not undergone surgical sterilization (removal of ovaries and/or uterus).

The following are acceptable contraceptive methods: progestogen-only oral hormonal contraception, where inhibition of ovulation is not the primary mode of action, male or female condom with or without spermicide, and cap, diaphragm, or sponge with spermicide. A combination of male condom with cap, diaphragm, or sponge with spermicide (double-barrier methods) is considered acceptable

*For both, PPMS patients according to revised McDonald 2010 criteria and RMS patients meeting criteria for PMS disease course as per Lublin et al. 2014, it will be documented whether or not they fulfill each of the three following McDonald Criteria:

1. Evidence for Dissemination in space (DIS) in the brain based on ≥1 T2 lesions in at least one area characteristic for MS (periventricular,

juxtacortical, or infratentorial).

2. Evidence for DIS in the spinal cord based on \geq 2 T2 lesions in the cord.

3. Positive findings in a cerebrospinal fluid (CSF) specimen (isoelectric focusing evidence of oligoclonal bands and/or elevated immunoglobulin (Ig) G index) [If a recent CSF sample or results from a previous CSF test from each patient is not available, this data will be considered missing information].

Key inclusion and exclusion criteria: Gender	Key inclusion and exclusion criteria: Specify gender
Both	
Key inclusion and exclusion criteria: Age minimum	Key inclusion and exclusion criteria: Age maximum

Key inclusion and exclusion criteria: Exclusion criteria

Exclusion Criteria:

Patients who meet any of the following criteria will be excluded from study entry:

-Relapsing-remitting multiple sclerosis (RRMS) at screening.

-Inability to complete an MRI (contraindications for MRI include but are not restricted to pacemaker, cochlear implants, presence of foreign substances in the eye, intracranial vascular clips, surgery within 6 weeks of entry into the study, coronary stent implanted within 8 weeks prior to the time of the intended MRI, claustrophobia, weight >140 kg etc.).

-Gadolinium (Gd) intolerance

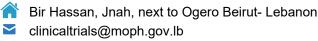
-Known presence of other neurological disorders, including but not limited to, the following:

-History of ischemic cerebrovascular disorders (e.g., stroke, transient ischemic attack) or ischemia of the spinal cord.

-History or known presence of CNS or spinal cord tumor (e.g., meningioma, glioma).

-History or known presence of potential metabolic causes of myelopathy (e.g., untreated vitamin B12 deficiency).

-History or known presence of infectious causes of myelopathy (e.g., syphilis, Lyme disease, human T-lymphotropic virus 1 (HTLV-1), herpes



REPUBLIC OF LEBANON Lebanon Clinical Trials Registry

zoster myelopathy).

-History of genetically inherited progressive CNS degenerative disorder (e.g., hereditary paraparesis; MELAS [mitochondrial myopathy, encephalopathy, lactic acidosis, stroke] syndrome).

-Neuromyelitis optica.

-History or known presence of systemic autoimmune disorders potentially causing progressive neurologic disease (e.g., lupus, antiphospholipid antibody syndrome, Sjogren's syndrome, Behçet's disease, sarcoidosis).

-History of severe, clinically significant brain or spinal cord trauma (e.g., cerebral contusion, spinal cord compression).

Exclusions Related to General Health

-Pregnancy or lactation.

-Any concomitant disease that may require chronic treatment with systemic corticosteroids or immunosuppressants during the course of the study.

-History or currently active primary or secondary immunodeficiency.

-Lack of peripheral venous access.

-Hypersensitivity to ocrelizumab or to any of its excipients.

-Significant or uncontrolled somatic disease or any other significant disease that may preclude patient from participating in the study. -Active infections must be treated and resolved before possible inclusion in the study.

-Patients in a severely immunocompromised state until the condition resolves

-Patients with known active malignancies or being actively monitored for recurrence of malignancy

-Patients who have or have had confirmed progressive multifocal leukoencephalopathy (PML)

Exclusions Related to Medications:

-All vaccines should be given at least 6 weeks before the first infusion of ocrelizumab. Live/live attenuated vaccines should be avoided during treatment and safety follow-up period until B cells are peripherally repleted.

-Treatment with any investigational agent within 24 weeks of screening (Visit 1) or five half-lives of the investigational drug (whichever is longer) or treatment with any experimental procedures for MS (e.g., treatment for chronic cerebrospinal venous insufficiency) within 24 weeks of screening (Visit 1).

-Previous treatment with B-cell targeted therapies (i.e., rituximab, ocrelizumab, atacicept, tabalumab, belimumab, of atumumab, or obinutizumab).

-Any previous treatment with alemtuzumab (Campath/Mabcampath/Lemtrada), total body irradiation, or bone marrow transplantation. -Previous treatment with natalizumab, daclizumab or fingolimod in the last 8 weeks.

-Previous treatment with natalizumab where PML has not been excluded according to specific algorithm in Appendix 10

-Patients previously treated with teriflunomide, unless an accelerated elimination procedure is implemented until its completion before screening visit

Accelerated elimination procedure after stopping treatment with teriflunomide:

-- cholestyramine 8g is administered 3 times daily for a period of 11 days, or cholestyramine 4g three times a day can be used, if cholestyramine 8g three times a day is not well tolerated,

-- alternatively, 50g of activated powdered charcoal is administered every 12 hours for a period of 11 days

As per Aubagio SmPC: Following the accelerated elimination procedures, verification by 2 separate tests at an interval of at least 14 days and a waiting period of one-and-a-half months between the first occurrence of a plasma concentration below 0.02 mg/l and fertilisation is required. -Previous treatment with azathioprine, cyclophosphamide, mycophenolate mofetil or methotrexate in the last 12 weeks.

-Previous treatment with mitoxantrone, cyclosporine or cladribine in the last 96 weeks.

-Contraindications to or intolerance of oral or intravenous (IV) corticosteroids, including methylprednisolone administered IV, according to the country label, including:

a) Psychosis not yet controlled by a treatment.

b) Hypersensitivity to any of the constituents.

-Treatment with fampridine/dalfampridine (Fampyra®)/Ampyra®) or other symptomatic MS treatment unless on stable dose for ≥30 days prior to screening. Wherever possible, patients should remain on stable doses throughout the treatment period.

Type of intervention: Specify type

Exclusions Related to Laboratory Findings*

-Positive serum β human chorionic gonadotropin (hCG) measured at screening.

-Positive screening tests for hepatitis B (hepatitis B surface antigen [HBsAg] positive, or positive hepatitis B core antibody [total HBcAb] confirmed by a positive viral DNA polymerase chain reaction [PCR]) or hepatitis C (HepCAb).

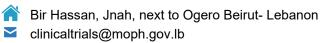
Type of study

Interventional

Type of intervention

Pharmaceutical	N/A
Trial scope	Trial scope: Specify scope
Other	
Study design: Allocation	Study design: Masking
N/A: Single arm study	Open (masking not used)
Study design: Control	Study phase
Uncontrolled	3
Study design: Purpose	Study design: Specify purpose

Treatment	N/A	
Study design: Assignment	Study design: Specify as N/A	signment
Single	N/A	
IMP has market authorization	IMP has market authoriza	
Yes, Lebanon and Worldwide		Albania, Australia, Israel, Kosovo, ⁄, Russian Federation, Ukraine, U a
Name of IMP	Year of authorization	Month of authorization
Ocrelizumab	2018	10
Type of IMP		
Immunological		
Pharmaceutical class		
recombinant humanized monoclonal antibody		
Therapeutic indication Relapsing and Primary Progressive forms of Multiple Sclerosis (N	15)	
Therapeutic benefit		
Ocrelizumab has demonstrated a significant reduction in clinical or reduction of MRI disease burden measures compared with place	disability outcomes as well as a no in PPMS patients.	
Study model	Study model: Explain mo	del
N/A	N/A	
Study model: Specify model		
N/A		
Time perspective	Time perspective: Explain	n time perspective
N/A	N/A	
Time perspective: Specify perspective		
N/A		
Target follow-up duration	Target follow-up duration	: Unit
Number of groups/cohorts		
Biospecimen retention	Biospecimen description	
Samples with DNA**	Serum and Plasma sample	



REPUBLIC OF LEBANON Lebanon Clinical Trials Registry

Date of first enrollment: Type Actual	Date of first enrollment: Date 29/05/2019
Date of study closure: Type	Date of study closure: Date
Actual	28/03/2024
Recruitment status Recruiting	Recruitment status: Specify
Date of completion	
IPD sharing statement plan	IPD sharing statement description
Yes	During this study, health and personal information about subjects will be collected. This section describes the protection, use, and sharing of information, which consists of the following: • Information in the medical record, which is held by Sites. • Information that is collected or produced during this study ("study data"), which is held by sites, Roche, Roche affiliates, and Roche's representatives. Subject privacy is very important, and Roche uses many safeguards to protect privacy, in accordance with applicable data privacy laws and laws related to the conduct of clinical trials. Subject study data and samples will be labelled with a patient identification (ID) number that is unique and not related to or derived from information that identifies subject (such as name, picture, or any other personally identifying information). Roche, Roche affiliates, and Roche's representatives will only have access to study data and samples labelled with a patient ID number, except as described below. Subjects medical record, which includes personal information that can identify subjects, will not be accessed for the purposes of this study, except as described below: Information (which includes information in medical record that can identify subjects) may need to be reviewed to make sure the study is being done properly or to check the quality of the information. This information will be kept private. The following people and groups of people may and/or copy this information: • Study monitors of Roche and/or CRO, a company hired by Roche to perform certain study activities • The Institutional Review Board or Ethics Committee • Regulatory authorities
Additional data URL	Roche, Roche affiliates, and Roche's collaborators and licensees (people and companies who partner with Roche) may use study data labelled with patient ID number for research purposes or to advance science and public health. Study data may be submitted to government or other health research databases or shared with researchers, government agencies, companies, or other groups that are not participating in this study. These data may be combined with or linked to other data and used for research purposes, to advance science and public health, or for analysis, development, and commercialization of products to treat and diagnose disease. These data will not include information that identifies subjects, and extra steps will be taken to safeguard privacy. Subject information will not be given to insurance company or employer, unless required by law. If the results from this study are published in a medical journal or presented at a scientific meeting, subjects will not be identified. Information from this study will be retained by Sites for 15 years after the end of the study. In addition, Roche will retain the study data for up to 25 years after the end of the study.
Admin comments	





Trial status

Approved

Secondary Identifying Numbers		
Full name of issuing authority	Secondary identifying number	
NA	NA	

Sources of Monetary or Material Support Name F. HOFFMANN-LA ROCHE LTD

Secondary Sponsors Name NA

Contact for Public/Scientific Queries						
Contact type	Contact full name	Address	Country	Telephone	Email	Affiliation
Public	Samia Khoury	American University of Beirut, Medical Center	Lebanon	+961 01350000	sk88@aub.edu.lb	Nehme and Therese Tohme Multiple Sclerosis Center - American University of Beirut Medical Center
Scientific	Abdel Rahman Shatila	Lebanese American University - Rizk Hospital	Lebanon	009613220 439	ashatila1@hotma il.com	Lebanese American University - Rizk Hospital

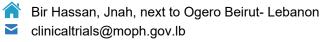


Centers/Hospitals Involved in the Study				
Center/Hospital name	Name of principles investigator	Principles investigator speciality	Ethical approval	
Nehme and Therese Tohme Multiple Sclerosis Center - American University of Beirut Medical Center	Dr. Bassem Yamout	Neurologist	Approved	
Lebanese American University, Rizk Hospital	Dr. Nagi Riachi	Neurologist	Approved	
Lebanese American University	Dr. Rechdi Ahdab	Neurologist	Approved	
American University of Beirut	Dr. Samia Khoury	Neurologist	Approved	
Lebanese American University	Dr. Abdel Rahman Shatila	Neurologist	Approved	

Ethics Review				
Ethics approval obtained	Approval date	Contact name	Contact email	Contact phone
American University of Beirut Medical Center	17/01/2019	Dr. Deborah Mukherji	irb@aub.edu.lb	+9611350000 ext. 5445
Lebanese American University- University Medical Center Rizk Hospital	16/07/2018	Dr. Costantine Daher	irb@lau.edu.lb	+9611786456
Lebanese American University- University Medical Center Rizk Hospital	22/02/2021	Dr. Deborah Mukherji	irb@aub.edu.lb	+9611350000 ext. 5445



Countries of Recruitment
Name
Lebanon
Bosnia and Herzegovina
Brazil
Canada
Colombia
Costa Rica
Czech Republic
Denmark
Egypt
France
Guatemala
Hungary
Ireland
Italy
Mexico
Могоссо
Netherlands
Panama
Poland
Russian Federation
Spain
United Arab Emirates
United States of America



REPUBLIC OF LEBANON Lebanon Clinical Trials Registry

Health Conditions or Problems Studied		
Condition	Code	Keyword
Multiple Sclerosis	Multiple sclerosis (G35)	MS

Interventions		
Intervention	Description	Keyword
Ocrelizumab	The investigational medicinal product (IMP) for this study is Ocrelizumab IV (OCREVUS). recombinant humanized monoclonal antibody.	Ocrevus

Primary Outcomes		
Name	Time Points	Measure
To evaluate the effectiveness of ocrelizumab treatment in patients with PMS disease course.	Proportion of patients with no evidence of progression (NEP)	Defined as no progression sustained for at least 24 weeks on all of the following three components (CDP#; ≥20% increase in T25FWT; ≥20% increase in 9HPT) from baseline to Week 96, Week 96 to Week 192 and baseline to Week 192
To evaluate the effectiveness of ocrelizumab treatment in patients with PMS disease course.	Proportion of patients with no evidence of progression and no active disease (NEPAD)	Defined as no progression sustained for at least 24 weeks on all of the three components of NEP (CDP, T25FWT, 9HPT), no protocol-defined relapse, no enlarging or new T2 lesion, and no T1 gadolinium (Gd+)- enhancing lesion from baseline to Week 96, Week 96 to Week 192 and baseline to Week 192



Lebanon Clinical Trials Registry

Key Secondary Outcomes		
Name	Time Points	Measure
To evaluate the effectiveness of ocrelizumab treatment in patients with PMS disease course	Change from baseline in cognitive function	as measured by the symbol digit modalities test (SDMT) [as part of the Brief International Cognitive Assessment for Multiple Sclerosis (BICAMS) battery]
To evaluate the effectiveness of ocrelizumab treatment in patients with PMS disease course	Mean change from baseline in the EDSS score over the course of the study	NA
To evaluate the effectiveness of ocrelizumab treatment in patients with PMS disease course	Time to onset of first CDP sustained for at least 24 and 48 weeks	NA
To evaluate the effectiveness of ocrelizumab treatment in patients with PMS disease course	Time to onset of first ≥20% increase in T25FWT sustained for at least 24 weeks	NA
To evaluate the effectiveness of ocrelizumab treatment in patients with PMS disease course	Time to onset of first ≥20% increase in 9HPT sustained for at least 24 weeks	NA
To evaluate the effectiveness of ocrelizumab treatment in patients with PMS disease course	Proportion of patients with NEP	defined above from Week 24 to Week 96, Week 24 to Week 192 and Week 48 to Week 192
To evaluate the effectiveness of ocrelizumab treatment in patients with PMS disease course	Proportion of patients with NEPAD	defined above from Week 24 to Week 96, Week 24 to Week 192 and Week 48 to Week 192
To evaluate the effectiveness of ocrelizumab treatment in PMS patients using a range of patient- relevant measures	Change from baseline in the following patient- reported outcomes (PROs): – Multiple Sclerosis Impact Scale (MSIS-29) – Multiple Sclerosis Walking scale (MSWS-12) – ABILHAND- 56 Questionnaire – Fatigue scale for Motor and cognitive function (FSMC) – SymptoMScreen – 88- item Multiple Sclerosis Spasticity Scale (MSSS-88) – Numerical Pain Rating Scale (NPRS) – Patient Global Impression of Severity (PGIS) for upper limb, lower limb and cognitive functions • Change from baseline in the number of falls and near-falls	NA
To evaluate the effectiveness of ocrelizumab treatment in PMS patients using advanced imaging outcomes	Change in the following MRI volumetric measures: • Whole brain volume • Cerebral white matter volume • Cortical grey matter volume • Thalamic and hippocampal volumes • Cerebellar volume (whole, grey matter, white matter) • Cervical cord cross-sectional area • Cervical cord grey matter area • Cervical cord white matter area	NA



Trial Results Summary results Study results globally Date of posting of results summaries Date of posting of results summaries Results URL link Baseline characteristics Participant flow Adverse events Outcome measures URL to protocol files